# <u>TOSHIBA</u>

TOSHIBA Field Effect Transistor Silicon N Channel MOS Type (U-MOS IV)

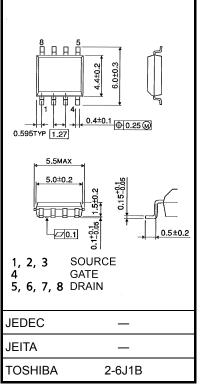
# **TPC8028**

Lithium Ion Battery Applications Portable Equipment Applications Notebook PC Applications

- Small footprint due to small and thin package
- Low drain-source ON resistance:  $R_{DS}$  (ON) = 3.5 m $\Omega$  (typ.)
- High forward transfer admittance:  $|\,Y_{\rm fs}\,|$  = 40 S (typ.)
- Low leakage current:  $I_{DSS} = 10 \ \mu A \ (max) \ (V_{DS} = 30 \ V)$
- Enhancement mode:  $V_{th}$  = 1.3 to 2.5 V ( $V_{DS}$  = 10 V,  $I_D$  = 1 mA)

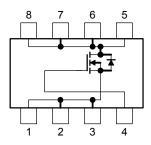
-				
Character	ristics	Symbol	Rating	Unit
Drain-source voltage		V <sub>DSS</sub>	30	V
Drain-gate voltage (R	<sub>GS</sub> = 20 kΩ)	V <sub>DGR</sub>	30	V
Gate-source voltage		V <sub>GSS</sub>	±20	V
	DC (Note 1)	ID	18	А
Drain current	Pulse (Note 1)	I <sub>DP</sub>	72	A
Drain power dissipation	on (t = 10 s) (Note 2a)	PD	1.9	W
Drain power dissipation	on (t = 10 s) (Note 2b)	PD	1.0	W
Single pulse avalanch	ne energy (Note 3)	E <sub>AS</sub>	84	mJ
Avalanche current		I <sub>AR</sub>	18	А
Repetitive avalanche (	energy Note 2a) (Note 4)	E <sub>AR</sub>	0.066	mJ
Channel temperature		T <sub>ch</sub>	150	°C
Storage temperature	range	T <sub>stg</sub>	-55 to 150	°C

#### Absolute Maximum Ratings (Ta = 25°C)



Weight: 0.08 g (typ.)

#### **Circuit Configuration**



Note 1, Note 2, Note 3 and Note 4: See the next page.

Using continuously under heavy loads (e.g. the application of high temperature/current/voltage and the significant change in temperature, etc.) may cause this product to decrease in the reliability significantly even if the operating conditions (i.e. operating temperature/current/voltage, etc.) are within the absolute maximum ratings. Please design the appropriate reliability upon reviewing the Toshiba Semiconductor Reliability Handbook ("Handling Precautions"/Derating Concept and Methods) and individual reliability data (i.e. reliability test report and estimated failure rate, etc).

This transistor is an electrostatic-sensitive device. Please handle with caution.

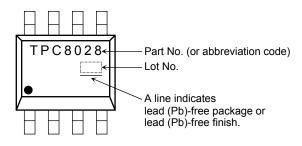
Unit: mm

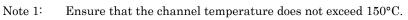
# TOSHIBA

### Thermal Characteristics

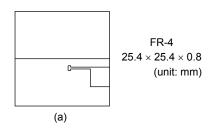
Characteristics	Symbol	Max	Unit	
Thermal resistance, channel to ambient (t = 10 s) (Note 2a)	R <sub>th (ch-a)</sub>	65.8	°C/W	
Thermal resistance, channel to ambient (t = 10 s) (Note 2b)	R <sub>th (ch-a)</sub>	125	°C/W	

## Marking (Note 5)

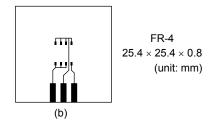




Note 2: (a) Device mounted on a glass-epoxy board (a)



(b) Device mounted on a glass-epoxy board (b)



- Note 3:  $V_{DD} = 24 \text{ V}, \text{ T}_{ch} = 25^{\circ}\text{C}$  (initial), L = 0.2 mH, IAR = 18 A
- Note 4: Repetitive rating: pulse width limited by max channel temperature
- Note 5: on lower left of the marking indicates Pin 1.



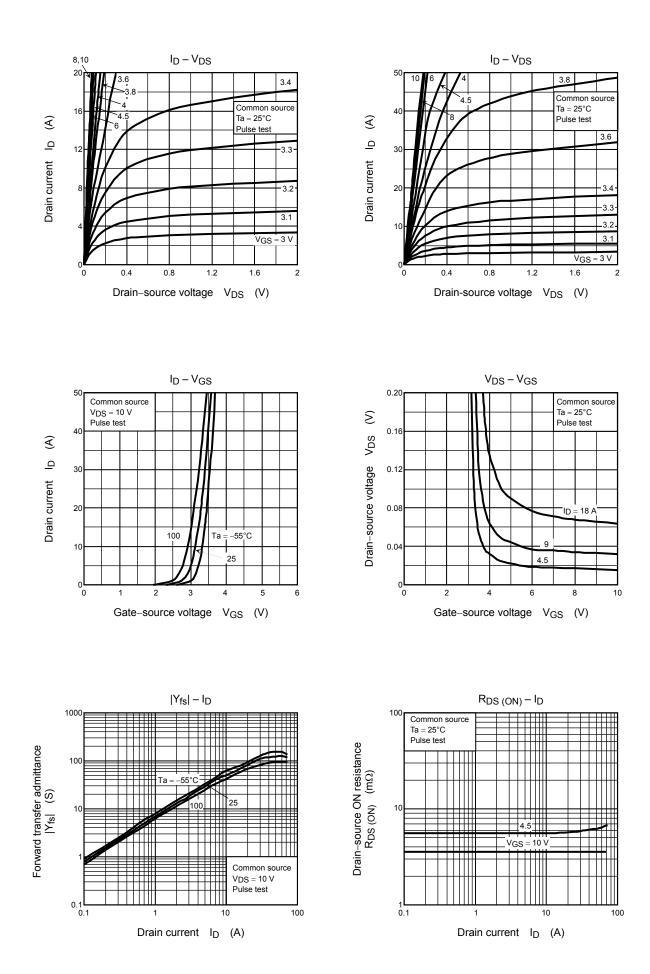
Electrical Characteristics (Ta = 25°C)

Characteristics		Symbol	Test Condition	Min	Тур.	Max	Unit
Gate leakage cur	rent	I <sub>GSS</sub>	$V_{GS}=\pm 20~V,~V_{DS}=0~V$	_	_	±100	nA
Drain cut-OFF cu	irrent	IDSS	$V_{DS} = 30 \text{ V}, \text{ V}_{GS} = 0 \text{ V}$		— 10		μA
Ducin course has		V (BR) DSS	$I_{D} = 10 \text{ mA}, V_{GS} = 0 \text{ V}$	30	_		V
Drain-source bre	akuown vollage	V (BR) DSX	$I_D = 10 \text{ mA}, V_{GS} = -20 \text{ V}$	10	_		v
Gate threshold ve	ate threshold voltage		$V_{DS} = 10 \text{ V}, \text{ I}_{D} = 1 \text{ mA}$	1.3	_	2.5	V
	raciatanaa	Deserver	$V_{GS} = 4.5 \text{ V}, I_D = 9 \text{ A}$		5.6	8.0	
Drain-source ON resistance		R <sub>DS (ON)</sub>	$V_{GS} = 10 \text{ V}, \text{ I}_{D} = 9 \text{ A}$		3.5	4.3	mΩ
Forward transfer admittance		Y <sub>fs</sub>	$V_{DS} = 10 \text{ V}, \text{ I}_{D} = 9 \text{ A}$	20	40		S
Input capacitance	e	C <sub>iss</sub>			1800		
Reverse transfer capacitance		C <sub>rss</sub>	V <sub>DS</sub> = 10 V, V <sub>GS</sub> = 0 V, f = 1 MHz		370		pF
Output capacitance		C <sub>oss</sub>			570		
Output capacitanc	Rise time	tr	$V_{GS} \begin{array}{c} 10 \text{ V} \\ 0 \text{ V} \end{array} \begin{array}{c} I_{D} = 9 \text{ A} \\ 0 \text{ V} \\ 0 \text{ V} \end{array} \begin{array}{c} 0 \text{ V} \\ 0 \text{ V} \\ 0 \text{ V} \end{array} \begin{array}{c} 0 \text{ V} \\ 0 \text{ V} \\ 0 \text{ V} \end{array} \begin{array}{c} 0 \text{ V} \\ 0 \text{ V} \\ 0 \text{ V} \end{array} \begin{array}{c} 0 \text{ V} \\ 0 \text{ V} \\ 0 \text{ V} \end{array} \begin{array}{c} 0 \text{ V} \\ 0 \text{ V} \\ 0 \text{ V} \end{array} \begin{array}{c} 0 \text{ V} \\ 0 \text{ V} \\ 0 \text{ V} \end{array} \begin{array}{c} 0 \text{ V} \\ 0 \text{ V} \\ 0 \text{ V} \end{array} \begin{array}{c} 0 \text{ V} \\ 0 \text{ V} \\ 0 \text{ V} \end{array} \begin{array}{c} 0 \text{ V} \\ 0 \text{ V} \\ 0 \text{ V} \end{array} \begin{array}{c} 0 \text{ V} \\ 0 \text{ V} \\ 0 \text{ V} \end{array} \begin{array}{c} 0 \text{ V} \\ 0 \text{ V} \\ 0 \text{ V} \end{array} \begin{array}{c} 0 \text{ V} \\ 0 \text{ V} \end{array} \begin{array}{c} 0 \text{ V} \\ 0 \text{ V} \\ 0 \text{ V} \end{array} \begin{array}{c} 0 \text{ V} \\ 0 \text{ V} \end{array} \begin{array}{c} 0 \text{ V} \\ 0 \text{ V} \end{array} \begin{array}{c} 0 \text{ V} \\ 0 \text{ V} \end{array} \begin{array}{c} 0 \text{ V} \\ 0 \text{ V} \end{array} \begin{array}{c} 0 \text{ V} \\ 0 \text{ V} \end{array} \end{array}$		14	_	- ns
	Turn-ON time	t <sub>on</sub>			26		
	Fall time	t <sub>f</sub>			19		
	Turn-OFF time	t <sub>off</sub>		_	54	_	
Total gate charge (gate-source plus gate-drain)		Qg			45	_	nC
Gate-source charge 1		Q <sub>gs1</sub>	$V_{DD} \simeq 24 \text{ V}, \text{ V}_{GS} = 10 \text{ V}, \text{ I}_{D} = 18 \text{ A}$		8		
Gate-drain ("miller") charge		Q <sub>gd</sub>	1		15		

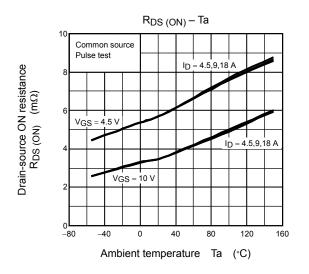
## Source-Drain Ratings and Characteristics (Ta = 25°C)

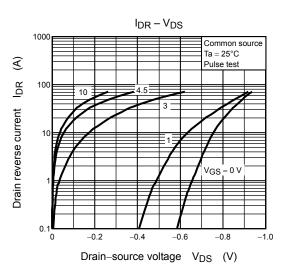
Characteristics		Symbol	Test Condition	Min	Тур.	Max	Unit	
Drain reverse current	Pulse	(Note 1)	I <sub>DRP</sub>	—	—	_	72	А
Forward voltage (diode)			V <sub>DSF</sub>	I <sub>DR</sub> = 18 A, V <sub>GS</sub> = 0 V	_		-1.2	V

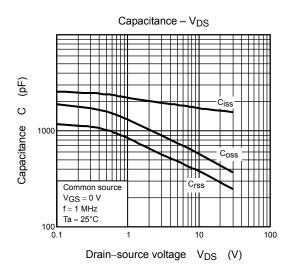
## **TOSHIBA**

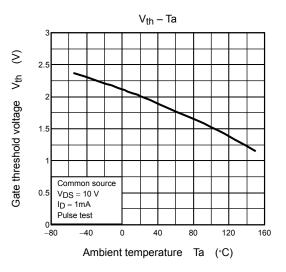


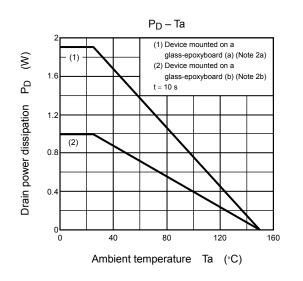
## TOSHIBA

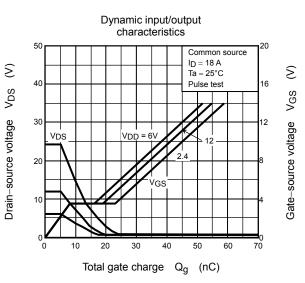




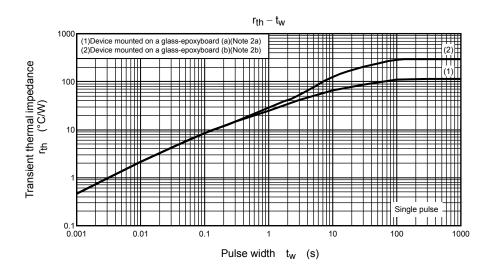


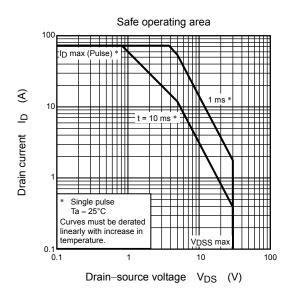






5





#### **RESTRICTIONS ON PRODUCT USE**

20070701-EN

• The information contained herein is subject to change without notice.

TOSHIBA is continually working to improve the quality and reliability of its products. Nevertheless, semiconductor devices in general can malfunction or fail due to their inherent electrical sensitivity and vulnerability to physical stress. It is the responsibility of the buyer, when utilizing TOSHIBA products, to comply with the standards of safety in making a safe design for the entire system, and to avoid situations in which a malfunction or failure of such TOSHIBA products could cause loss of human life, bodily injury or damage to property.
In developing your designs, please ensure that TOSHIBA products are used within specified operating ranges as set forth in the most recent TOSHIBA products specifications. Also, please keep in mind the precautions and conditions set forth in the "Handling Guide for Semiconductor Devices," or "TOSHIBA Semiconductor Reliability Handbook" etc.

- The TOSHIBA products listed in this document are intended for usage in general electronics applications (computer, personal equipment, office equipment, measuring equipment, industrial robotics, domestic appliances, etc.).These TOSHIBA products are neither intended nor warranted for usage in equipment that requires extraordinarily high quality and/or reliability or a malfunction or failure of which may cause loss of human life or bodily injury ("Unintended Usage"). Unintended Usage include atomic energy control instruments, airplane or spaceship instruments, transportation instruments, traffic signal instruments, combustion control instruments, medical instruments, all types of safety devices, etc.. Unintended Usage of TOSHIBA products listed in his document shall be made at the customer's own risk.
- The products described in this document shall not be used or embedded to any downstream products of which manufacture, use and/or sale are prohibited under any applicable laws and regulations.
- Please contact your sales representative for product-by-product details in this document regarding RoHS compatibility. Please use these products in this document in compliance with all applicable laws and regulations that regulate the inclusion or use of controlled substances. Toshiba assumes no liability for damage or losses occurring as a result of noncompliance with applicable laws and regulations.